



PRODUCT GUIDE

SWEEPER SHOWN WITH OPTIONAL GAYLORD COVER

Maguire Sweeper Conveying Systems - Key Features

Maguire Sweeper conveying systems reduce labor intervention and make automatic unloading as efficient as possible. This translates to fast payback.



Automatic Material Removal

- Rotating action moves resin to a slotted pick up tube
- Vacuumed out of container
- No manual work required



Energy Savings

- Vacuum system only operates when pulling material
- No manual start-ups or stops required
- Jog button for manual rotation



Simple Container Placement

• Easy to insert & remove for fast changeovers



Reduced Installation And Operation Costs

- Connect to conveying system
- Connects Sweeper to single phase power supply



Reduced Waste

Effective material removal reduces resin wastage



User-friendly Operation

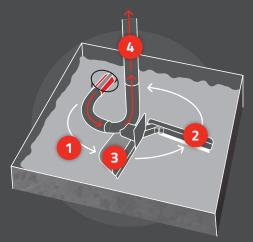
- No heavy-duty hydraulics
- No pinch points
- Low torque and rotation speed for safer operation
- No guards required

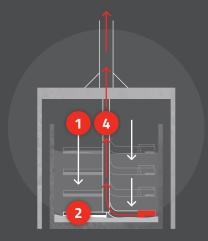


How Does The Maguire Sweeper Work?

Reduces human intervention by automatically System consistently removing material from material container. flattens material pile, pushing material to System constantly flattens material pile, pushing material to edge of box and the edge of the resin container and conveying directly. conveyed directly. **Sweeper Structure & Design Aluminum Material Conveying Tube** Attached to trolley and coupled **Sturdy Steel Stand** to a second, rotating tube below • Straddles the material container • Standard 1.5" (38 mm), 2" (50mm), allowing easy front access 2.5" (63.5 mm) Set of vertical rails carry a trolley up and down above material container **Vertical Rotating Tube** Driven by a slowly moving gear motor (about 2 RPM) • 3 ft (1 m), flexible vacuum hose with a short-slotted pick up tube to vacuum up pallets **Material Container**

Sweeper Operation







Sweeper Vacuum Probe

 Rotates on top of material pile in material container until material has been evacuated



Hinged Cross Member Arm / Brush

- Pellets in the center are evenly swept to the outside
- As vertical tube rotates, flexible portion is dragged across the top of the pellets, reaching into each corner



Cross Member Arm Plate

Keeps pellets even and flat



Flexible Vacuum Hose

- Repeatedly vacuums pellets from the sides and corners
- Pellets are vacuumed up through the material conveying tube and carried to line
- No interruptions
- Less than 10 lb / 5 kg of pellets remain

Sweeper Build Options & Accessories

Maguire offers a range of Sweeper build options and accessories. These range from single options and accessories to complete kit assemblies.



Full Stainless Steel Sweeper Assembly (Standard)

- In lieu of standard aluminum parts that are in contact with material
- Available sizes:1.5" / 2" / 2.5"
- Available for standard and tall Sweeper sizes

For abrasive materials or special applications (Example: Food or medical applications)



Relocate Power Switch

 Switch is normally located on back side away from forklift operator

Relocate controls box according to installation preferences (Example: Sweeper against a wall)



Stainless Steel Sweep (Bolt-on)

Available sizes:
 1.5" / 2" / 2.5"

For abrasive materials or special applications (Example: Food or medical applications)



Stainless Steel Brush Assembly

• In lieu of standard aluminum For abrasive materials or special applications (Example: Food or medical applications)



Wider Material Bin Stand Top

Increases width of Sweeper stand assembly

Allows for more room to slide material bin under Sweeper assembly



Wiper Blades

- In lieu of brushes
- Made of FDA approved Nylon, direct replacement of two brush assembly

For use in food and medical grade applications where brushes cannot be used



Motor Disconnect Switch

 Automatically turns off gear motor as trolley is raised

To prevent motor from turning if assembly is lifted



Stainless Steel Sweeper Tines

• In lieu of standard Lexan plate Good for poor flowing or sticky materials to assist with consistent material movement



Dual Sweeper Controls

- Interconnected controls for Dual Sweepers installations
- Available sizes:
 1.5" / 2" / 2 .5"
- Available for standard and tall Sweeper size

Automatic switchover from material container A to container B - allows for longer durations without manual intervention



Combine with **GHL Loader Series** for complete material container unloading package.



Ceramic Coated Stainless Steel Sweep

• In lieu of standard aluminum
For highly abrasive materials
conveying and special
applications requiring a
hardened surface finish
(Example: Glass filled materials)



Clear Lexan Material Bin Cover

 Material container rigid fold-up cover

Clear rigid covers to allow easy view but stop foreign bodies entering material container




Stand Leg Extensions

- 4 steel legs included
- Raises the Sweeper frame 4" above ground floor

Additional height spacers to provide additional height for different sized material containers





Sweeper Gaylord Blades

 Options available are fabricated in Nylon, stainless steel or thick Lexan blade

Used to allow the Sweeper to slide along the top of the material and not bury itself (Example: Food or medical grade materials)



Low Level Alarm

- Installed on Sweeper unit
- Audible and visual alarms via control box

To signal low level of material when material container is almost empty



Cloth Material Bin Cover

 Stretched over material container

Fabric container covers with clear viewing panels placed on material container - allows easy view but stop foreign bodies entering material container



Wheel Stand Kit

 Set of wheels attached to Sweeper stand

Mobilizes the Sweeper stand to allow for local repositioning around material containers and increase accessibility

Technical Specification

MODEL NUMBER	VERTICAL CLEARANCE		DIAMETER OF THE TUBE	
	US	METRIC	US	METRIC
SW-4815	48"	1.2 m	1.5"	38.0 mm
SW-4820	48"	1.2 m	2"	51.0 mm
SW-4825	48"	1.2 m	2.5"	63.5 mm
SW-8415	84"	2.1 m	1.5"	38.0 mm
SW-8420	84"	2.1 m	2"	51.0 mm
SW-8425	84"	2.1 m	2.5"	63.5 mm

Where To Find Us

With our extensive network of agents and distributors across the globe, we aim to support our customers locally as much as possible.





Contact Our Teams

Maguire USA

Aston, PA, USA

T: +1 610 459 4300

F: +1 610 459 2700

E: info@maguire.com

Maguire Canada

Ontario, Canada

T: +1 905 879 1100

F: +1 905 879 1101

E: info@maguirecanada.com

Maguire Europe

Staffordshire, UK

T: +44 1827 338 280

F: +44 1827 338 285

E: info@maguire-europe.com

Maguire IMEA

Dubai, UAE

T: +971 4 881 6700

E: info@maguire-imea.com

Maguire Asia

Singapore

T: +65 6848 7117

F: +65 6542 8577

E: magasia@maguire-products.com.sg

Maguire China

Shanghai

T: +86 21 5882 3410

F: +86 21 5882 3420

E: amber@maguirechina.com

Maguire Taiwan

Taichung City 435

T: +886 4 2658 1535

E: mptw.mgmt@maguire.tw

Connect With Us:

ℊ @MaguireProducts

in Maguire-Products

■ MaguireProducts

Innovations For Raw Material Handling For Over 40 Years - Blending, Drying, Feeding & Conveying.

WE FOCUS ON SOLVING PROBLEMS EFFICIENTLY FOR OUR CUSTOMERS, AND END UP CREATING NEW PRODUCT CATEGORIES FOR THE INDUSTRY.

STEVE MAGUIRE, FOUNDER AND PRESIDENT MAGUIRE PRODUCTS INC.



